

Water trap

Trap for mass-trapping of moths and beetles

Options:

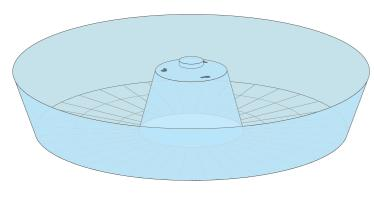
Sieve, lid and hanger



Specifications

Colour: tranparent, green or yellow

Components

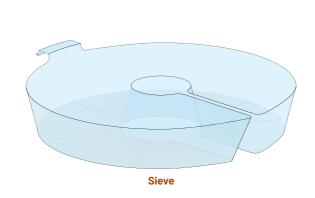


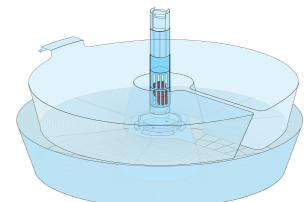




Dispenser

Option: sieve





For easy removal of trapped insects

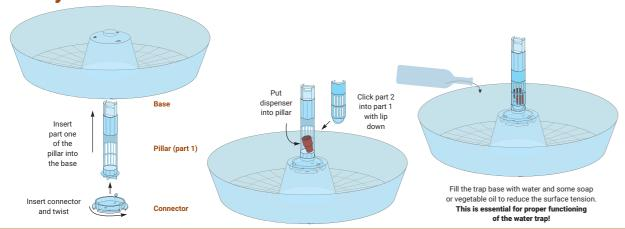
Water trap base

Pillar (2 parts)

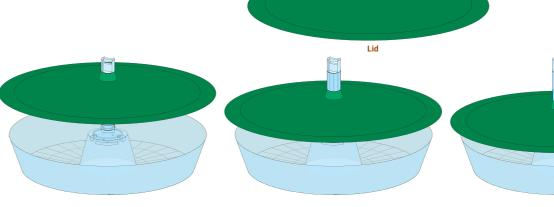
Connector

(Order separately)

Assembly

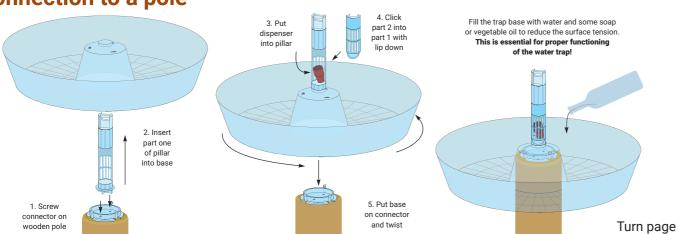


Option: lid

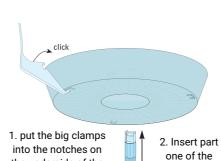


lid is adjustable in height (3 positions)

Connection to a pole



Option: hanger



the underside of the base and click on the rim of the base

3. click the small clamp of the hanger onto the top of the part one of the pillar.

Fill the trap base with water and some soap or vegetable oil to reduce the surface tension. This is essential for proper functioning of the water trap!

4. put a dispenser in the pillar and click part two of the pillar on part one.















pillar in the

base.





